2021/01/27 09:30 1/4 mnmlCore

mnmlCore

-at the moment obsolete- because we have dipcore_f4 we want to create a small STM32F4 based Board (for example 10x4cm in size), with limited Pins/sockets...

FantomXR had made such a thing before, so we start with his working design, and invest some time in it

see also this article: Another Midibox Core

I have started a new Tread in the Forum, so we can discuss things there: mnmlcore, but i hope that most of the things will be done in the wiki, so it is more clear

Introduction

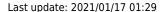
...

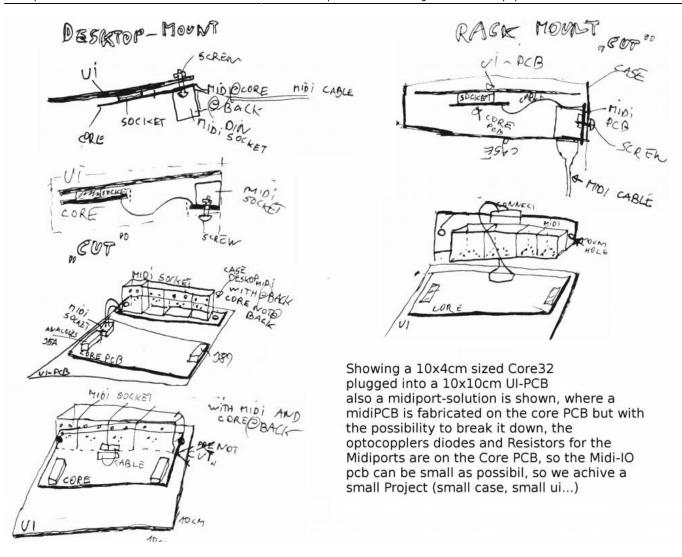
a Name

mnmlCore, miniCore32, 10x4CORE, RFcore, fundimentalCore, basisCore, baseCore, XRcore, midicore

Design Concepts

phatlines idea with onboard-split-cut MidilO:





PCB

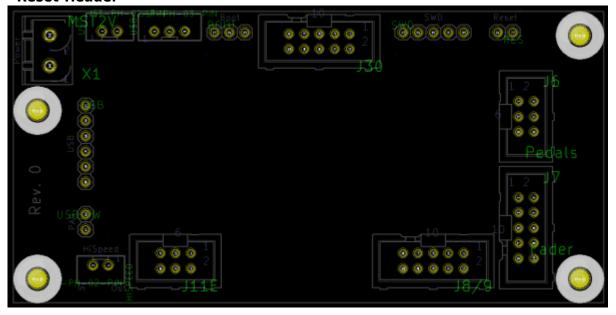
the inital FantomXR Board:

Features

- **Size V0:** 98,5mm x 48,5mm
- Micro-SD-Slot(flat @back on the board)
- **J8/9 SRIO** (for normal shiftregisters)
- Midi A+B (+HiSpeed?) (need external Optocoppler)
- J30 Displays(need external HC595)
- **Bootloader-Switch**(for program-alphas...debug)
- **onboard-Voltage-Regulator** (5V input regulated to 3,3V)
- USB over Pinheader (no onboard-socket)
- USB-Power-Jumper
- **J6+J7 Pedals+Fader**: "for an AINSER64-like-analog-scanning", "I made some pcbs with faders which I connect directly to that connectors"
- **SWD-Header** (to program BOOTLOADER into board by using for a example a Discovery-Board)

2021/01/27 09:30 3/4 mnmlCore

- Reset-Header



our modified Board:

improvements

FantomXR made some improvement in his other projects, so we also should change this things: "For example I changed:

the oscillator to SMD

all none-VDD-traces to 0.2032mm

all vias to round-style and 0.32mm diameter.

all 0603 SMD parts to 0805. removed the ID-pin from USB.

added an inductor behind the USB connector for EMC-improvements

PCB Fabrication/Pick and Place:

FantomXR have a pick and place machine, price he not knows up to now ■ need to ask him about the size of a sheet ■ of multiple pcbs his machine can hold ■ find cheap PCB-Manufactor, which do this sheets ■ for cheap ■

Hardware Requirements

- a jtag programmer (or a Discovery Board)
- Soldering Iron, Wires, PCB....
- USB Power Supply

Last update: 2021/01/17 01:29

Resources

Forum to discuss

Community users working on it

• **Phatline** = Documentation, PCB-layout-or at least give it a first try...

Just let a Private message on the forum to user already involved

From:

http://www.midibox.org/dokuwiki/ - MIDIbox

Permanent link:

http://www.midibox.org/dokuwiki/doku.php?id=mnmlcore&rev=1610846984

Last update: 2021/01/17 01:29